# DRAKE ELEMENTARY SCHOOL

2023-2024 SCHOOL PERFORMANCE PLAN



### **Student Success Goal**

Drake Elementary School will meet with 100% of students weekly to engage in math word problem solving.

To support students to achieve this goal, we will:

- 1. Quarterly staff Professional Learning for each Routine from Routines for Reasoning
- 2. Developing site-based graphic organizers, question stems, and routines around mathematical practices all connected to a book study on "Routines for Reasoning".
- 3. Staff participating in IPIP around a Book Study of "Routines for Reasoning".

# Student, Staff, and Family Partnerships Goal

By the end of the school year, Drake will increase student self-management of emotions to 70% and responsible decision making to 65% as measured by Drake ES created student climate survey.

To support students and families to achieve this goal, we will:

 Pre-assess grades 1st – 5th grade. Kindergarten-5th grade students retake assessment quarterly. Counselor made pre-assessment designed from climate survey indicators. Guidance provided throughout the school year tied to social and emotional learning indicators. Teachers addressing student self-management of emotions and schoolwork in class.

### **Resources for Parents and Families**

# Quick Tips for Parents and Families

**Get involved!** Contact Kim Zappe for information about volunteering with our school.

**Stay connected!** Let the front office know if your phone number, email or home address has changed.

Know your child's teachers! We are here to support your child's learning journey.

## **Resource Links**

#### Infinite Campus Parent Portal

See your child's grades, assignments, attendance information and important updates

www.washoeschools.net/ICparent

#### **Family Resource Centers**

Basic needs assistance, resource referrals, and help with accessing services like SNAP

www.washoeschools.net/FRC

#### **Care Solace**

Free and confidential help to access mental health care providers in your community

www.washoeschools.net/Care

# Drake Elementary





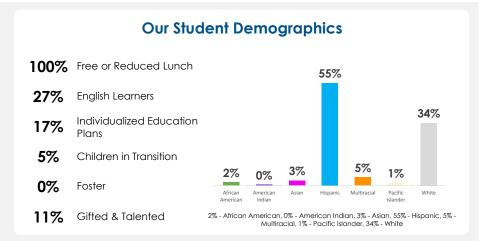
#### **OUR WCSD PROMISE**

We will know every student by NAME, STRENGTH AND NEED so they graduate prepared for the future they choose and we will deliver on this promise in partnership with our FAMILIES and COMMUNITY.



**Total Enrollment** 

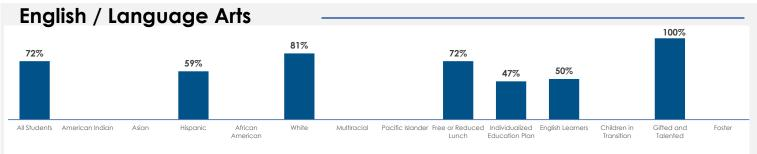
222



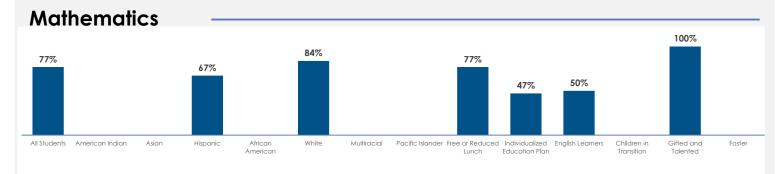


# Smarter Balanced Assessment Percent Achieving 'At or Above' Standard





English / Language Arts: Percentage achieving "At or Above" standard (2022-2023): 72% - All Students, \* - American Indian, \* - Asian, 59% - Hispanic, \* - African American, 81% - White, \* - Multiracial, \* - Pacific Islander, 72% - Free or Reduced Lunch, 47% - Individualized Education Plan, 50% - English Learners, \* - Children in Transition, 100% - Gifted and Talented, \* - Foster



Mathematics: Percentage achieving "At or Above" standard (2022-2023): 77% - All Students, \* - American Indian, \* - Asian, 67% - Hispanic, \* - African American, 84% - White, \* - Multiracial, \* - Pacific Islander, 77% - Free or Reduced Lunch, 47% - Individualized Education Plan, 50% - English Learners, \* - Children in Transition, 100% - Gifted and Talented, \* - Foster



28%

Percentage of students achieving 'At or Above' Standard



3%

Percentage of students missing 10% or more of school days

Scan to see more data!



<sup>\*</sup> Data are intentionally left blank when the student population that makes up the data point are less than 10 (N < 10).